

THE **LEADING MANUFACTURER** OF PORTABLE EXHIBIT AND OUTDOOR DISPLAYS

























We believe in the power of visual communications. Images that capture the moments of a larger story.

ABOUT US

We believe in the power of visual communications.

Images capture the moments of a larger story: a story that places products and services into the context of people's lives, thus bringing into focus our needs, and what motivates us to act on them.

Under one roof we specialize in accessible, personalized service along with large format dye sublimation printing.

We invite you to break through with more clarity, color and texture in unexpected designs, structures and venues.



INDOOR DISPLAYS

Timberline Display Series	4-15
Build A Timberline	10-11
Timberline Light Boxes	14-15
Igniter Light Box Series	16-18, 21
Igniter Angle Light Boxes	18
Igniter Accessories	19
Retail Display	20
Wave Tube® Display Series	22-23
Star Fabric Display Series	24-25
Fabric Frames	26-27
Pop-Up Display Series	28-29
3D Snap Display Series	30-31
Hanging Banners	32

INDOOR BANNER STANDS

Stretch Fabric Banners		33
Retractable Banners - Classic Banner Stands	34-	37
Wave Tube® Banners	37-	.38

ACCESSORIES

Tables - Table Throws - Table Runners	. 39
Display Lighting	.40
Literature Stands - Literature Stations	
Light Box Counter	.41
Cases - Case to Counter - Shipping Cases	.41


OUTDOOR DISPLAYS

Tents - Tent Accessories	-43
Banner Brackets - Street Pole Banners	.44
Feather Flags - Accessories	.45

HOW TO...

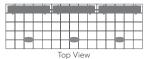
Graphic Design Services	46
3D Trade Show Booth Render Services	
How to Prepare Graphic Files	46
Production Time	47





center panels (3) Wave Top canopies (6) LED lights (3) Acrylic reception desks (4) Molded Plastic wheeled cases (9) Acrylic shelves (3) METALFUSION® printed headers (3) Wave Tube® counters with dye-sublimation graphics (4) Maple slat wall panels for product display (2) Vesa compatible large monitor mounts-supports up to a 50" LCD screen, not to exceed 50 lbs. (1) Set of instructions

Dimensions: Display 359"W x 96"H, Wt. 492 lbs. Acrylic table 36"H x 24"W x 16"D Acrylic shelf 18.75"W x 9.5"D Case outside 27.5"W x 48"H x 12.5"D Case interior 26 and 24 x 45.5 x 9.375 Ships in 4 cases. Each case is approximately 123 lbs. *Optional flooring, Monitor not included.



30' Timberline Hybrid Modular Display

TLKIT5 Includes: (3) Modular display frames with dye-sublimation graphics (2) Joiner panels (3) Large center panels (3) Wave Top canopies (6) LED lights (3) Acrylic reception desks (3) Molded plastic wheeled cases (9) Acrylic shelves (3) METALFUSION® printed headers (3) Wave Tube® counters with dye-sublimation graphics (2) Vesa compatible large monitor mounts-supports up to a 50" LCD screen, not to exceed 50 lbs. (1) Set of instructions


Dimensions: Display 96"D x 359"W, Acrylic table 36"H x 24"W x 16"D, Acrylic shelf 18.75"W x 9.5"D, Shipping dimensions Each case 27.5"W x 48"H x 13.5"D, Number of cases 3, Weight of each case 123 lbs., Total Wt. 370 lbs.

*Optional flooring. Monitor not included.

>>>>

TIMBERIANE Hybrid Modular









20' Timberline Hybrid Modular Display

TL1002F-T20 Includes: (2) Modular display frames (2) METALFUSION® printed headers (2) Center panels (1) Joiner panel (2) Wave Top canopies (2) Dye-sublimation fabric tapered side panels (2) Acrylic reception desks (4) LED lights (6) Acrylic shelves (3) Molded plastic wheeled cases (1) Vesa compatible large monitor mount-supports up to a 50" LCD screen, not to exceed 50 lbs. (1) Set of instructions

Dimensions: Display 238.5"W \times 96"H 20"D, Acrylic table 24"W \times 36"H \times 16"D, Slat wall (each) 20"W \times 36"H Case interior 26" and 24"(inset) W \times 45.5"H \times 9.375"D, Shipping dimensions per case 27.5"W \times 48"H \times 13.5"D Wt. 396 lbs.

*Optional flooring. Monitor not included.

20' Timberline Monitor Slat Wall Display - Slat Wall

TL1002F-S20-TV-SW Includes: (2) Modular display frames (2) METALFUSION® printed headers (2) Center panels (1) Joiner panel (2) Wave Top canopies (2) Dyesublimation fabric straight side panels (2) Acrylic reception desks (4) LED lights (6) Acrylic shelves (3) Molded plastic wheeled cases (4) Maple slat walls (1) Vesa compatible large monitor mount-supports up to a 50" LCD screen, not to exceed 50 lbs. (1) Set of instructions

Dimensions: Display 238.5"W x 96"H 20"D, Acrylic table 24"W x 36" H x 16"D, Slat wall (each) 20"W x 36"H, Shipping dimensions per case 27.5"W x 48"H x13.5"D, Interior case dimensions 26" and 24"(inset) W x 45.5"H x 9.375"D Wt. 396 lbs.

*Optional Wave Tube® counters with custom graphics and flooring. Monitor not included.







METALFUSION®

Fusion Print Technology for Brilliant Colors and Crisp Details



TL1002AMFC Includes: (1) Modular display frame (1) METALFUSION® printed header (1) Center fabric panel (4) METALFUSION® side panels (1) Arch top canopy (3) Acrylic shelves (1) Acrylic reception desk (2) LED lights (1) Molded plastic wheeled case (1) Set of instructions

Dimension: Display 96"H x 117.5"W x 20"D, Wt. 120 lbs., Acrylic Table 36"H x 24"W x 16"D, Acrylic Shelf 18.75"W x 9.5"D, Case 27.5"W x 48"H x 13.5"D, Wt. 120 lbs., Interior 26" and 24"(inset) W x 45.5"H x 9.375"D



10' Timberline Wave with METALFUSION® CURVED WINGS+HEADER

TL1002WMFC-TV Includes: (1) Modular display frame (1) METALFUSION® printed header (2) Center fabric panels (4) METALFUSION® curved side panels (1) Wave top canopy (3) Acrylic shelves (1) Acrylic reception desk (2) LED lights (1) Vesa compatible large monitor mount-supports up to a 50" LCD screen (1) Molded plastic wheeled case (1) Set of instructions

 $\begin{array}{l} \textbf{Dimension:} \ \ Display \ 96''H \times 117.5''W \times 20''D, \ Wt. \ 130 \ lbs., \ Acrylic \ Table-36'' \ H \times 24''W \times 16''D, \ Acrylic \ Shelf \ 18.75''W \times 9.5''D, \ Case \ 27.5''W \times 48''H \times 13.5''D, \ Interior \ 26'' \ and \ 24'' (inset)W \times 45.5''H \times 9.375''D, \ Acrylic \ Shelf \ 18.75''W \times 9.5''D, \ Case \ 27.5''W \times 48''H \times 13.5''D, \ Interior \ 26'' \ and \ 24'' (inset)W \times 45.5''H \times 9.375''D, \ Acrylic \ Shelf \ 18.75''W \times 9.5''D, \ Case \ 27.5''W \times 48''H \times 13.5''D, \ Interior \ 26'' \ and \ 24''(inset)W \times 45.5''H \times 9.375''D, \ Acrylic \ Shelf \ 18.75''W \times 9.5''D, \ Case \ 27.5''W \times 48''H \times 13.5''D, \ Interior \ 26'' \ and \ 24''(inset)W \times 45.5''H \times 9.375''D, \ Acrylic \ Shelf \ 18.75''W \times 9.5''D, \ Case \ 27.5''W \times 48''H \times 13.5''D, \ Interior \ 26'' \ and \ 24''(inset)W \times 45.5''H \times 9.375''D, \ Acrylic \ Shelf \ 18.75''W \times 9.5''D, \ Acrylic \ Shelf \ 18.75''W \times 9.5''D, \ Acrylic \ Shelf \ 18.75''W \times 9.5''W \times 9.5''D, \ Acrylic \ Shelf \ 18.75''W \times 9.5''W \times 9$







FOR Fusion Print Technology for Brilliant Colors and Crisp Details



TL1002AMFB Includes: (1) Modular display frame (1) METALFUSION® printed header (1) Center fabric panel (4) METALFUSION® tapered side panels (1) Arch top canopy (3) Acrylic shelves (1) Acrylic reception desk (2) LED lights (1) Molded plastic wheeled case (1) Set of instructions

Dimensions: Display 96"H x 117.5"W x 20"D, Wt. 120 lbs., Acrylic Table 36"H x 24"W x 16"D, Acrylic Shelf 18.75"W x 9.5"D, Case 27.5"W x 48"H x 13.5"D, Interior 26" and 24"(inset)W x 45.5"H x 9.375"D



10' Timberline Wave with METALFUSION® TAPERED WINGS: HEADER

TL1002WMFB-TV Includes: (1) Modular display frame (1) METALFUSION® printed header (2) Center fabric panels (4) METALFUSION® tapered side panels (1) Wave top canopy (3) Acrylic shelves (1) Acrylic reception desk (2) LED lights (1) Vesa compatible large monitor mount-supports up to a 50" LCD screen, not to exceed 50 lbs., (1) Molded plastic wheeled case (1) Set of instructions



-loose r frame RT TO BUILD

10' Timberline Modular Display (HARDWARE & GRAPHICS)
Includes: (1) Modular display frame (1) Custom center dye-sublimation center panel (1) Acrylic reception desk (3) Acrylic shelves (2) LED lights (1) Molded plastic wheeled shipping case (1) Set of instructions Dimension: Case Interior 26" and 24"(inset) W x 45.5"H x 9.375", Outside 27.5"W x 48"H x 13.5"D, Wt. 120 lbs.

10' Timberline Monitor Display (HARDWARE & GRAPHICS)
Includes: (1) Modular display frame (2) Custom center dye-sublimation center panels (1) Vesa compatible large monitor mount-supports up to a 50" LCD screen, not to exceed 50 lbs. (1) Acrylic reception desk (3) Acrylic shelves (2) LED lights (1) Molded plastic wheeled shipping case (1) Set of instructions Dimension: Case Interior 26" and 24" (inset) W x 45.5" H x 9.375" Outside 27.5" W x 48" H x 13.5" D, Wt., 120 lbs.

STEP 2 HOOSE YOUR TOP

INCLUDED IN BASIC UNIT COST

WAVE TOP

WITH CUSTOM PRINTED METAL FUSION® HEADER
Optional Custom Printed Canopy Available

OR...

ARCH TOP

WITH CUSTOM PRINTED METAL FUSION® HEADER
Optional Custom Printed Canopy Available

STEP 3

CHOOSE YOUR WINGS



INCLUDED IN BASIC UNIT COST!

CHOOSE YOUR CHOOSE YOUR V/



10' Timberline Arch with METALFUSION® Curved Wings and Header
TL1002AMFC Includes: (1) Modular display frame (1) METALFUSION® printed header (2) Center fabric panels (4) METALFUSION® curved side panels (1) Arch canopy (3) Acrylic shelves (1) Acrylic reception desk (2) LED lights (1) Molded plastic wheeled case (1) Set of instructions

Optional custom printed canopy

Dimension: Display 96"H x 117.5"W x 20"D, Wt. 130 lbs., Acrylic Table 36" H x 24"W x 16"D, Acrylic Shelf 18.75"W x 9.5"D, Case 27.5"W x 48"H x 13.5"D, Interior 26" and 24"(inset)W x 45.5"H x 9.375"D"



Large Acrylic Shelves Wave Tube® Counter 40" Custom Graphic Printed Canopy Small Monitor Mount

OPTIONAL EXTRAS

↑ 10' Timberline Display with Wave Top ↑ and White Slat Wall Wings



TL1002ASW Includes: (1) Modular display frame (1) METALFUSION® header (1) Center fabric panels (2) White composite slat wall wings (1) Arch top canopy (2) LED lights (1) Acrylic reception desk (1) Molded plastic wheeled case (1) Set of instructions

Dimensions: Display 96"H x 117.5"W x 20"D, Acrylic Table 36"H x 24"W x 16"D, Acrylic Shelf 18.75"W x 9.5"D Case 27.5"W x 48"H x 13.5"D, Case Interior 26" and 24"(inset)W x 45.5"H x 9.375"D, Wt.130 lbs.



10' Timberline Display with Wave Top and Fabric Wings and Slat Wall

TL1002F-S-TV-SW Includes: (1) Modular display frame (1) METALFUSION® header (2) Center fabric panels (2) Straight side panels (1) Wave canopy (3) Acrylic shelves (2) LED lights (1) Acrylic reception desk (2) Molded plastic wheeled cases (1) Vesa compatible large monitor mount-supports up to a 50" LCD screen, not to exceed 50 lbs. (2) Maple finish, slat wall panels (1) Set of instructions

Dimensions: Display 96"H x 117.5"W x 20"D, Acrylic Table 36" H x 24"W x 16"D, Acrylic Shelf 18.75"W x 9.5"D, Case 27.5"W x 48"H x 13.5"D, Slat wall, each 18"W x 38.5"H Interior case 26"and 24"(inset) W x 45.5"H x 9.375"D, Wt. 130 lbs.

*Optional custom printed dye-sublimation canopies. Monitor's not included





10' Timberline Modular Display with Arch Top TL1002AFT Includes: (1) Modular display frame (1) MET TL1002AFT Includes: (1) Modular display frame (1) METALFUSION® printed header (1) Center panel (2) Tapered, fabric side panels (1) Arch top canopy (3) Acrylic shelves (1) Acrylic reception desk (2) LED lights (1) Molded plastic wheeled case (1) Set of instructions

Dimensions: Display 96"H x 117.5"W x 20"D, Wt. 120 lbs., Acrylic Table 36" H x 24"W x 16"D, Acrylic Shelf 18.75"W x 9.5"D, Case 27.5"W x 48"H x 13.5"D, Interior case 26" and 24"(inset)W x 45.5"H x 9.375"D



10' Timberline Monitor Display with Tapered Fabric Sides

TL1002F-T-TV Includes: (1) Modular display frame (1) METALFUSION® printed header (2) Center panels (2) Fabric tapered side panels (1) Wave top canopy (3) Acrylic shelves (1) Acrylic reception desk (2) LED lights (1) Vesa compatible large monitor mount-supports up to a 50" LCD screen, not to exceed 50 lbs. (1) Molded plastic wheeled case. (1) Set of instructions

Dimensions: Display 96"H x 117.5"W x 20"D, Wt. 120 lbs., Acrylic Table 36" H x 24"W x 16"D, Acrylic Shelf 18.75"W x 9.5"D, Case 27.5"W x 48"H x 13.5"D, Interior 26" and 24"(inset)W x 45.5"H x 9.375"D

*Optional custom printed dye-sublimation canopies. Monitor's not included



<<<<

40" Wave Tube® Oval Display Counter

WTC40G Includes: Maple finish counter top Counter hardware Custom Dye-sublimation fabric graphic Soft carry bag Dimensions: 40"H x 31" x 16"D, Packaged Wt.15 lbs., Shipping 34"x 17"x 6"





20' Timberline Hybrid Modular Light Box Display

TLB20-T Includes: (2) Modular display frame with light box assembly (2) Wave canopies (1) Large monitor mount (2) Back-lit fabric center graphics (2) White back fabric center panels, no graphics (2) Tapered fabric wing graphics (2) METALFUSION® printed headers (2) Acrylic reception desks (2) Molded plastic wheeled cases (1) Set of instructions

Dimensions: Display 96"H x 238.5"W x 20"D, Acrylic Table 36" H x 24"W x 16"D, Acrylic Shelf 9.5"D x 18.75"W, Shipping Case 27.5"W x 48"H x 13.5"D, Total Wt. 120 lbs., Interior 26" and 24"(inset)W x 45.5"H x 9.375"D *Shown with optional custom canopy graphic. Monitor not included.

↑ Light Box Counter ↑ LBC1G Includes: (1) Co

LBC1G Includes: (1) Counter Hardware (4) Custom dye-sublimation graphic panels Dimensions: 48"H x 38"W x 16"D, Wt. 38 lbs.

TIMBERLINE LIGHT BOXES












Fabric Graphic slips easily into frame

TLB10-T Includes: (1) Modular display frame with light box assembly (1) Wave canopy (1) Back-lit center fabric graphic (1) Back center fabric panel, no graphics (2) Tapered wing fabric graphics (1) METALFUSION® printed header (1) Acrylic reception desk (1) Molded plastic wheeled case

Dimensions: Display 96"H \times 117.5"W, Acrylic Table 36" H \times 24"W \times 16"D, Acrylic Shelf 9.5"D \times 18.75"W, Shipping Case 27.5"W \times 48"H \times 13.5"D, Total Wt. 120 lbs.

*Shown with optional custom canopy graphic.

IGNITER LIGHT BOXES





Heavy-duty stabilizing feet



Slim/Easy wall mount bracket



One or two sided graphics



LED lights



Graphic slips easily into frame



Double Sided frame Single Sided frame

IGNITER LIGHT BOXES



ANGLE IGNITER LIGHTBOXES



Includes: (1) Large format light box frame with silver feet (1) Angled Igniter 108" x 96" dye-sublimation graphic

- (1) Fabric backer (1) Large shipping cases with wheels (1) Torx wrench (1) Allen wrench

Dimensions: Display 108"W x 96" H X 22.75"D Wt. 111 lbs. Xhibit Case 68.5"W x 12"H x 18"D

IG94 x 90

Freestanding Light Box Monitor Display

Includes: (1) Large format light box frame with silver feet (1) Igniter 94" x 90" dye-sublimation graphic (1) Fabric backer (1) Monitor Mount (1) Large shipping cases with wheels (1) Torx wrench (1) Allen wrench *Monitor not included

Dimensions: Display 94"W \times 90" H X 22.75"D Wt. 100 lbs. Xhibit Case 68.5"W \times 12"H \times 18"D

IG55 x 96A


Freestanding Angle Light Box Display

Includes: (1) Large format light box frame with silver feet (1) Angled Igniter 55" x 96" dye-sublimation graphic (1) Fabric backer (1) Large shipping cases with wheels (1) Torx wrench (1) Allen wrench

Dimensions: Display $55"W \times 96"H \times 22.75"DWt. 100 lbs.$ Xhibit Case $68.5"W \times 12"H \times 18"D$

ACCESSORIES

BACK PLATES AND SUPPORT BARS WILL DEPEND ON CONFIGURATION - CALL FOR PRICING



Magnetic Wall Attachment - Each 2.5"W x 5"H x .5"D 4 lb. Capacity MD1023 12 lb. Capacity MD1024 15 lb. Capacity MD1025



Black Acrylic Shelf

MD1020: 15" W x 7" D x 9mm black acrylic shelf. Wt. 5lbs. Optional magnetic mounts available in 4 lb., 12 lb. and 15 lb. capacity



Waterfall Bracket

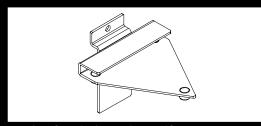
MD1018: 1.5"W X 5"H X 5"D. Wt. 5 lbs.

Optional magnetic mounts available in 4 lb., 12 lb. and 15 lb. capacity



Magnetic Removal Tool - Replacement

MD1022: Replacement magnetic removal tool for removing strong magnets.



Bracket for Black Acrylic Shelf MD1021: 4" W x 3" H x 5" D, Wt. 5 lbs.

Optional magnetic mounts available in 4 lb., 12 lb. and 15 lb. capacity



Display Hoop

MD1019: 15" W x 7" D x 9mm black acrylic shelf. Wt. 1 lbs. Optional magnetic mounts available in 4 lb.,12 lb. and 15 lb. capacity



OPTIONAL POWDER COATING FOR DISPLAY FRAME





Red













Shown: 5 bar, 4 plate configuration Shown: 3 bar, 2 plate configuration

Shown with optional blue powder coat frame

DOUBLE RETAIL DISPLAY WITH ATTACHMENTS

<<<<

Retail Display Double Sided with Attachments


IGRD01 Includes:

(1) Double sided frame with feet (2) 37"x 84" custom dye-sublimation SEG graphics (6) Steel back plates (6) Magnetic mounts with weight bearing of 5 lbs. each (1) Magnetic mount removal tool (8) Horizontal bars (4) Black acrylic shelves (1) Hoop attachment (1) Waterfall bracket

Display dimensions: 37"W x 84"H x 24"D, Wt. 74 lbs. Case box dimensions: 68"W x 12"H x 25"D



ATTACHMENTS INCLUDED



2 Sided Frame with Stabilizing Feet



One Hoop



6 magnetic mounts, 4 Shelves



6 Steel back plates 8 Horizontal bars



One Waterfall Bracket



Mount Removal Tool

DOUBLE LIGHT BOX SIDED MONITOR DISPLAY



Double Sided Light Box Monitor Display

Create an eye catching display with high-definition, dye-sublimation fabric graphics. This display comes with a monitor mount and interior LED lights. Optional powder coating colors for the frame are available.

IGRD02 Includes:

(2) 36" X 84" custom dye-sublimation SEG graphics (4) LED interior light strips (1) Large monitor mount (1) Igniter frame with feet

Display dimensions: 37"W X 84"H X 24"D Wt. 74 lbs. Case box dimensions 68"W X 12"H X 25"D



One or two sided graphics



Graphic slips easily into frame



LED lights



Heavy-duty stabilizing feet



OPTIONAL POWDER COATING FOR DISPLAY FRAME









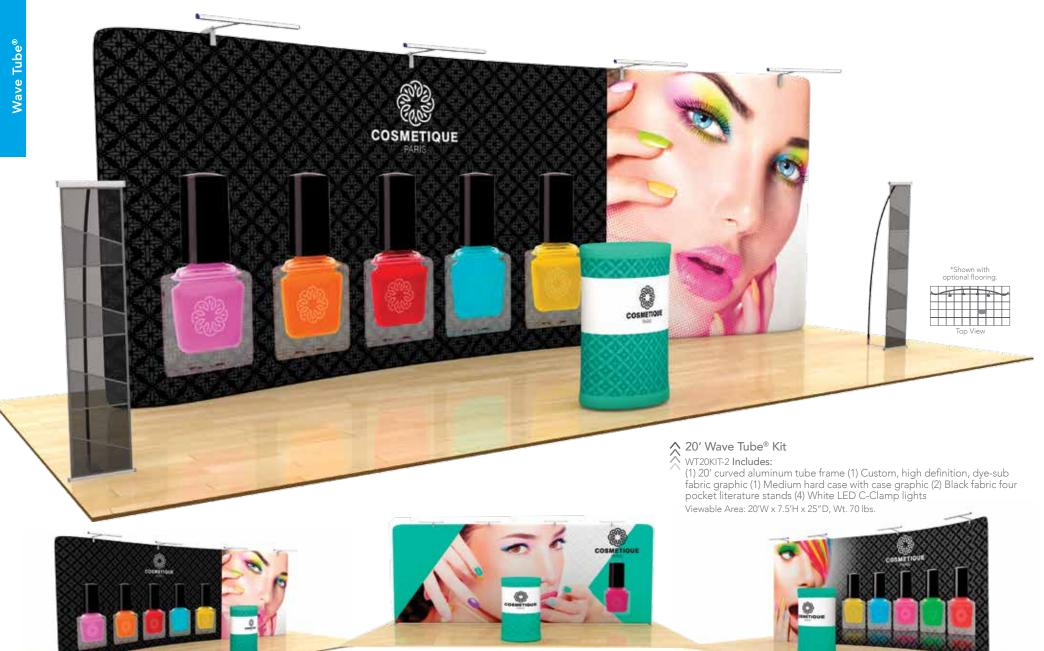












WT20C1 *Shown with optional LED lights and flooring.

20' Wave Tube® Curved Display
WT20C2 Double Sided



WT20S1 *Shown with optional LED lights and flooring.
20' Wave Tube® Straight Display
WT20S2 Double Sided

Top View WT20SERP1 *Shown with optional LED lights and flooring.

20' Wave Tube® Serpentine Display

WT20SERP2 Double Sided



↑ 10' Straight Wave Tube® WT10S1-RC Two Sided WT10S2-RC



↑ 10' Curved Wave Tube® WT10C1 Two Sided WT10C2



↑ 10' Serpentine Wave Tube® WT10SERP1
Two Sided WT10SERP2



↑ 10' Vertical Curve Wave Tube® WT10VC1



^ 8' Curved Wave Tube® WT8C1 Double Sided WT8C2



>>>>

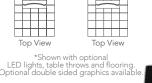
10' Wave Tube® Kit

METIQUE

^ 8' Curve Table Top Wave Tube® WT8TTC1 Double Sided WT8TTC2













7.5' x 5' Star Fabric Popup Display - End Caps SFW32SEC

5' Star Fabric Popup Display - End Caps SFW22SE

Includes: Extruded aluminum straight frame with leveling feet, Full color seamless fabric graphic print - front and sides, Durable padded nylon carrying bag with wheels

20' Star Fabric Straight Kit - End Caps

SFW83SEC Includes:

(2) Aluminum straight pop-up frames with leveling feet (1) 20' full color custom high-definition dye-sublimation fabric graphic (2) Medium hard cases and graphics, *Optional LED light and flooring.

Dimensions: Display 240"W x 89"H x 11"D, Wt. 115 lbs., Case 22"W x 39.5"H x 17"D, Wt. (empty): 22.5 lbs./ea.





10' Star Fabric Curved Display SFW43CEC 8' Star Fabric Curved Display SFW33CEC

10' Star Fabric Straight Display SFW43SEC 8' Star Fabric Straight Display SFW33SEC 5' Star Fabric Straight Display SFW23SEC

10' Star Fabric Straight Display Kit

SFWKIT-1 Includes:

(1) 10' Star Fabric frame and custom dye-sublimation graphic (1) Medium hard case with wheels and graphic (2) Literature display stands, (2) LED lights

Display Dimensions: 120"W x 89"H x 11"D, Wt. 35 lbs.

*Shown with optional flooring.



20' Star Fabric Curved Display Kit

SFWKIT-2 Includes:

>>>>

(2) 8' Star Fabric curved pop-up frames and dye-sublimation graphics
(1) 5' Star Fabric pop-up frame and dye-sublimation graphics
(2) Medium hard cases with graphics

8' Display Dimensions: $81.8''W \times 89''H \times 12''D$, Wt. 25.5 lbs./ea. 5' Display Dimensions: $60''W \times 89.5''H \times 11''D$, Wt. 16.5 lbs.

*Shown with optional LED lights & flooring.







WALL AND FLOOR DISPLAY 12" 24" 36" 48" 60" 72" 84" 96" Tall Tall Tall Tall Tall Tall Tall Tall 12" Wide 24" Wide Side-by-side, angles and other configurations 36" Wide are offered on a project basis 48" Wide 60" Wide 72" Wide Please call for a prompt quotation 84" Wide 96" Wide

DYE-SUBLIMATION FABRIC FRAMES

Turn up your visibility.

- Silicone-edged fabric graphics make changing images simple—just push the silicone edge into the groove on the frame and the new image is stretched securely into place
- Frames can be mounted to the wall, ceiling or used as a floor display
- Full-color seamless, dye-sublimation fabric
- Sleek, modern profile



Brushed Aluminum Finish Heavy-duty stabilizing feet



Slim/Easy wall mount bracket



Graphics slips easily into frame



Double Sided frame Single Sided frame





DYE SUBLIMATION FABRIC FRAMES

More size, more color, more clarity.

- Single or double-sided
- Frames can be made to any size
- Full-color seamless, dye-sublimation fabric
- Edgeless frame leaves more surface for graphic

EDGELESS FRAMES LEAVES
MORE SURFACE FOR GRAPHICS



POP-UP AND INTRODUCE YOURSELF!

Expandable frame pops from travel case to fill your display space.



20' Gullwing Pop-Up Display Package

POP83GULL-MURAL Includes:

(2) Aluminum 10' frames (42) Magnetic channel bars (11) Photo quality graphic panels (4) 150 watt halogen lights (2) Oval shipping cases with wheels and graphic wrap

Dimensions: $240^{\prime\prime} \text{W} \times 90^{\prime\prime} \text{H} \times 33^{\prime\prime} \text{D}$, Wt. 160 lbs.

Case Dimensions: 28"W x 38"H x 16"D



10' Pop-Up Graphic Display Package

POP43MURAL Includes:

(1) Aluminum curved pop up frame (21) Magnetic channel bars (2) 150 watt halogen lights (6) Photo quality laminated graphic panels (1) Durable Hard Case with lock latches and wheels Dimensions: $120\text{"W} \times 90\text{"H} \times 33\text{"D}$, Wt. 80 lbs.

Case Dimensions: 28"W x 38"H x 16"D



20' Serpentine Pop-Up Graphic Package

POP83SERP-MURAL Includes:

(2) Aluminum curved 10' frames (42) Magnetic channel bars (10) Graphic panels (4) 150 watt halogen lights (2) Oval shipping cases-counters with wheels and graphic wrap Dimensions: 240"W x 90"H x 33"D. Wt. 160 lbs.

Case Dimensions: 28"W x 38"H x 16"D



8' Pop-Up Graphic Display Package - with Fabric Ends

POP33MURAL Includes:

(1) Aluminum curved pop up frame (18) Magnetic channel bars (5) Photo quality graphic panels (2) 150 watt halogen lights (1) Durable hard case with lock, latches and wheels Dimensions: 7.5′H x 8′W x 18″D, Wt. 75 lbs.

Case Dimensions: 28"W x 38"H x 16"D

< 8' Table Top Pop-Up Mural Display

POP32MURAL Includes: (1) Aircraft grade extruded aluminum curved pop up frame (12) Magnetic channel bars (5) Photo quality graphic panels (2) 150 watt halogen lights (1) Shipping case with wheels

Dimensions: 5'H x 8'W x 18"D, Wt. 55 lbs. Case: 40"W x 17"H x 17"D

> 8' Table Top Pop-Up with Fabric Ends

POP32MURAL-FE Includes: (1) Aircraft grade extruded aluminum curved pop up frame (12) Magnetic channel bars (3) graphic panels (2) fabric panels (2) 150 watt halogen lights (1) Shipping case with wheels

Dimensions: 5'H x 8'W x 18"D, Wt. 55 lbs. Case: 40"W x 17"H x 17"D

*Optional Dye-Sub table throw and flooring.

Solid Colors -or- Custom Dye-Sublimation Fabric Graphic Table Throws and Runners Available (Standard sizes on page 39)

Call for Custom Sizes!

OPTIONAL EXTRAS



6' POP22MURAL-FE



6' Table Top Pop-Up Mural Display

6' Table Top Pop-Up with Fabric Ends

Includes: Aircraft grade extruded aluminum curved pop up frame, Magnetic channel bars, Photo quality graphic panels, (Fabric ends- POP22MURAL-FE only), 150 watt halogen lights, Oval shipping case with wheels.

*Optional 6'custom Dye-sub table throw.

Dimensions: 5'H x 8'W x 18"D, Wt. 55 lbs. Case: 40"W x 17"H x 17"D



6' POP22D 8' POP32D 8' POP33D 10' POP43D 20' POP83D-GULLWING

Packages vary: Extruded aluminum curved pop up frame, Magnetic channel bars, Velcro receptive fabric center, End cap panels, 100 watt halogen lights (all models except 6' POP22D) and shipping case.

*Optional Standard Solid throw and Dye-Sub table runner





- Dye-sublimation fabric panels change out in a snap!
- Showcase new products or update your brand
- 20 different shapes and styles
- Portable, lightweight pop-up frame sets up in minutes





3DSNAP4x3-5 Includes:

(1) 4 x 3 aluminum frame - 10' x 7.5', (1) Skin P, (2) Skin M, (6) Skin B, (2) LED lights, (1) Medium case with graphic fabric cover

Display: 10'W x 7.5'H x 14"D, Case: 20"W x 39"H x 13"D, Case: 22"W x 39"H x 17"D





3D Snap™ 3x3 Kit

3DSNAP3x3-6 Includes:

(3) Skin E, (1) Skin G, (1) Skin O, (1) Skin P, (2) LED lights, (1) 3×3 aluminum frame - $7.5' \times 7.5'$, (1) Medium case with graphic fabric cover

Display: 7.5'W x 7.5'H x 14"D, Case: 20"W x 39"H x 13"D, Case: 22"W x 39"H x 17"D











Kit also includes: 6', 3-sided custom dye-sub graphic table throw

Kit also includes: 8', 3-sided custom dye-sub graphic table throw



3D Snap[™] 2x3-3 3DSNAP2x3-3 Include 3DSNAP2x3-3 **Includes:** (1) 2 x 3 aluminum frame - 5' x 7.5' (4) Skin G (1) Nylon bag Display: 5'W x 7.5'H x 14"D, Wt. 10 lbs.









3D Snap[™] 4x3

3DSNAP4x3-1 Includes:
(4) Skin B, (4) Skin D, (2) Skin F, (1) Skin P, (1) 4x3 aluminum frame - 10'H x 7.5'W
(1) Medium case with graphic fabric cover, (2) White LED lights

Display: 10'W x 7.5'H x 14"D, Case: 20"W x 39"H x 13"D, Case: 22"W x 39"H x 17"D







HANGING BANNERS Bigger than life graphics.

Maximize your visibility with a custom hanging banner.

Sized from 8 to 15 feet, your branding and graphics will stand out on a tradeshow floor or retail space drawing in more customers.

In just a few minutes, with no tools required, your signage is a snap to put together.

We can customize your graphics to fit a compatible round, square or triangle banner frame.









AVAILABLE HEIGHTS 24"H 32"H 36"H 42"H 48"H







DOUBL	E-SIDED A	VAILABLE	IN THES	E SIZES
	96"W	120"W	144"W	180"
24"H (SS)	ALA			
32"H (SS)				
36"H (SS)				
42"H (SS)				
48"H (SS)		111		



Stretch Fabric Banners

two sided

Printed with dye-sublimation graphics, the stretch fabric banner stand offers clean lines and a professional look.



*Shown with optional light, shelves and flooring.

Angled 3D Stretch Fabric Banner Display

SBAG Includes:

(1) Lightweight aircraft grade aluminum frame (1) High definition dye-sublimation graphics on both sides (1) Soft carrying case Display Dimension: 33"W x 81"H x 16"D, Wt. 12 lbs. Bag Dimensions: 17"W x 6"H x 36"D



*Shown with optional light, shelves and flooring.

Curved 3D Stretch Fabric Banner Display SBCG Includes:

(1) Lightweight aircraft grade aluminum frame (1) High definition dye-sublimation graphics on both sides (1) Soft carrying case

Display Dimension: $33"W \times 81"H \times 16"D$, Wt. 12 lbs. Bag Dimensions: $17"W \times 6"H \times 36"D$



*Shown with optional light, shelves and flooring.

Straight 3D Stretch Fabric Banner Stand

SBSG includes:

(1) Lightweight aircraft grade aluminum frame (1) High definition dye-sublimation graphics on both sides (1) Soft carrying case Display Dimension: 33"W x 81"H x 16"D, Wt. 12 lbs. Bag Dimensions: 17"W x 6"H x 36"D

Cascade retractable banners

Effective and versatile, banner stands are the new display essential.

Cascade Retractable Banner Stand Wall with Vinyl Graphics

Work great as a single unit, or grouped to form a dramatic back wall Spotlight your message with Banner Stand Lights (on page 40)



Cascade Retractable Banner Stand RBSC24G96V RBSC36G96V RBSC48G96V RBSC60G96V

Features: Vinyl graphic, Strong, lightweight aluminum construction that protects graphic during shipping. Economical, easy set up and comes with carry bag. Use side by side for large dynamic back wall.

Model Number	Display	Viewable	Case	Weight
RBSC24G96V	25.5"W x 99"H x 9.5"D	24"W x 96"H	28.75"W x 3.125"H x 12"D	12 lbs.
RBSC36G96V	36"W x 99"H x 9.5"D	36"W x 96"H	52"W x 4"H x 12"D	16 lbs.
RBSC48G96V	48"W x 99"H x 9.5"D	48"W x 96"H	52"W x 4"H x 12"D	20.5 lbs.
RBSC60G96V	66"W x 99"H x 9.5"D	24"W x 96"H	66"W x 4"H x 12"D	24 lbs.

RBSCWALL Optional Banner Stand Lights, page 40

Includes three 36" cascade retractable banner stands with 96" tall vinyl graphics and two magnetic connectors. Strong, lightweight aluminum construction that protects graphic during shipping. Economical and easy set up. Comes with carry bags.

Viewable Graphic Area: $108"W \times 96"H$ Package Weight: 46.5 lbs.













RBSPWALL Includes:

(3) premium banner stands with vinyl graphics and carry bags

Strong & lightweight aluminum construction Protects graphic during shipping, Economical, easy set up

Display Dimensions: 106.5"W x 83"H x 3.5"D, Wt. 48 lbs. Viewable Graphic Area: 100.5"W x 79"H Case Dimensions: 3 at 36"W x 4"H x 4"D Box Dimensions: 3 at 36"W x 6"H x 6"D

*Shown with optional Medium Hard Case with wheels and graphic.

OPTIONAL

Banner Stand Light, page 40 Hard Case or Hard Case with graphics, page 41

Premium Retractable Banner Stand 34" Available in Black or Silver.


RBS34BV Includes:

(1) Premium banner stand with vinyl graphic and carrying case

Strong, lightweight aluminum construction

Protects graphic during shipping, Economical, easy set up Use side by side for large dynamic back wall

Product Dimensions: 34.5"W x 82.5"H x 3.5"D, Wt. 12 lbs.
Viewable Graphic Area: 33.5"W x 79"H
Case Dimensions: 35"W x 4"H x 4"D Box Dimensions: 36"W x 6"H x 6"D



Banner Stands use side by side for a large dynamic back wall

- Add to an existing display to announce a new product or sales promotion
- Strong, lightweight aluminum construction that protects graphic during shipping
- Economical and easy set up



Raindrop Retractable Banner Stand RBS34RDV (Silver only)

Includes: Premium banner stand, vinyl graphic, case Display Dimensions: 36.5"W x 96"H x 8.5"D, Wt. 12 lbs.

<<<<


Alpine Deluxe Banner Stand with Fabric Graphic RBSA34G88F

Includes: Strong, lightweight aluminum banner stand with dye-sub fabric graphic, bag. Dimensions: Graphic 33.5"W x 88"H, Display: 35"W x 82"H X 8"D, Wt. 10 lbs.

Alpine Deluxe Banner Stand with Vinyl Graphic RBSA34G88V

Includes: Strong, lightweight aluminum banner stand with vinyl graphic, bag. Dimensions: Graphic 33.5"W \times 88"H, Display: 35"W \times 82"H \times 8"D, Wt. 10 lbs.

Alpine Deluxe Banner Stand Hardware RBSA34 Includes: Carry bag



Economy Retractable Banner Stand RBS34EV (Silver only)

Includes: Banner stand with vinyl graphic, case Dimensions: 34.5"W x 82.5"H x 3.5"D, Wt. 6.5 lbs. *This stand not compatible with lights



TWO SIDED Retractable Banner Stand RBS34-2SV (Silver only)

Includes: Banner stand with vinyl graphic, case Dimensions: Graphic 33.5"W x 79"H
Display: 36.125"W x 82.5"H X 9.25"D





SINGLE OR DOUBLE SIDED

8' Straight Wave Tube® WT8S1-RC Two Sided WT8S2-RC

10' Straight Wave Tube® WT10S1-RC Two Sided WT10S2-RC

Includes: Aluminum tube frame with custom dye-sub fabric graphic, travel bag, optional LED lights and flooring

8' Dimensions: 8' W x 89.5"H x12"D, Wt. 33 lbs. 10' Dimensions: 116" W x 90"H x 20"D, Wt. 36 lbs.







Large X-Banner Hardware

Includes: X-Banner frame 31.5"x 72" Vinyl graphic Dimensions: 33"W x 75"H x 29"D Wt. 3.5 lbs.

X-Banner Model C Hardware

Includes: X-Banner frame 24" x 63" Vinyl graphic Dimensions: 24"W x 63"H x 29"D, Wt. 3 lbs.





36" L-Banner Stand Vinyl Graphic

Includes: L-Banner frame, Carrying case Dimensions: 36"W x 86.25"H x 14.5"D, Wt. 6 lbs.

24" L-Banner Vinyl Graphic


Includes: L-Banner frame, Carrying bag Dimensions: 24"W X 73.5"H X 14.5"D, Wt 6 lbs

Classic Banner Stand

Includes: Classic Black Banner Stand, square base and (1) 24"x 60" graphic. Features:

- Adjustable vertical center poles and lightweight metal construction
- Bottom dowel holder can travel up and down
- Trouble free clutch lock allows quick height adjustments
- 8" Square base

■ User friendly and built to last Dimensions: 24"W x 36"- 96"H x 8"D, Wt. 10 lbs.



37

Wave Tube Banners

assembles in mere minutes

Highest quality, lightweight aluminum Wave Tube® frame, Dye-sub graphics printed on pillowcase designed fabric Extremely portable & user friendly design, Soft carrying case included.







AVAILABLE WITH DOUBLE SIDED GRAPHHICS

Wave Tube® "Viper" Graphic Stand

Single-Sided WTV36X138G1 Double-Sided WTV36X138G2

Display Dimensions: 36"W x 84"H x 29"D (about 138"lineal length) Bag Dimensions: 15.5"W x 46.5"H x 3.5"D, Wt. 9 lbs.



AVAILABLE WITH DOUBLE SIDED GRAPHICS

Wave Tube® "Spruce" Graphic Stand Single-Sided WTS36X92G1 Double-Sided WTS36X92G2

Display Dimensions: 36"W x 92.5"H x 15.5"D Bag Dimensions: 11.5"W x 50.5"H x 3.5"D, Wt. 10.5 lbs.







Wave Tube® "Flex" Graphic Stand

Single-Sided WTF36X92G1 Double-Sided WTF36X92G2

Display Dimensions: 36"W x 92.5"H x 15.5"D Bag Dimensions: 36"W x 50.5"H x 3.5"D, Wt. 10.5 lbs.

CALL FOR CUSTOM SIZES

CUSTOM PRINTED DYE-SUBLIMATION FABRIC TABLE THROWS

Part #	Length	Sides
TCG63	72"	3-Sided
TCG64	72"	4-Sided
TCG83	96"	3-Sided
TCG84	96"	4-Sided



*Shown with optional solid Table Throw

CUSTOM	PRINTED	DYE-SUBLIMA	TION FABRIC	TABLE RUNNERS

Part #	Dimensions	Part #	Dimensions
TCR2466	24"W x 66"L	TCR3686	36"W x 86"L
TCR2486	24"W x 86"L	TCR4866	48"W x 66"L
TCR3066	30"W x 66"L	TCR4886	48"W x 86"L
TCR3086	30"W x 86"L	TCR6066	60"W x 66"L
TCR3666	36"W x 66"L	TCR6086	60"W x 86"L



SOLID (SOLID COLOR FABRIC TABLE THROWS					
Part #	Sides	Length				
TC64	4-Sided	72"				
TC9/	1 Cidad	06"				





>>>>

Custom Round Trade Show Table TABLE-K1R

Create a one of a kind table set from any photo or branded image! The image is dye-sublimated into a poly semi-gloss coated table top creating clear, branded images.

Dimensions: 23.5"W x 42"H x 23.5"D



Custom Printed Dye-Sublimation Fabric

ROUND FITTED	TABLE THROW
Part #	Dimensions
TCGRF24X30	24" Dia x 30" High
TCGRF24X42	24" Dia x 42" High
TCGRF30X30	30" Dia x 30" High
TCGRF30X42	30" Dia x 42" High
TCGRF36X30	36" Dia x 30" High
TCGRF36X42	36" Dia x 42" High
TCGRF42X30	42" Dia x 30" High
TCGRF42X42	42" Dia x 42" High
TCGRF48X30	48" Dia x 30" High
TCGRF48X42	48" Dia x 42" High



Custom Printed Dye-Sublimation Fabric

ROUND DRAPE	TABLE THROW
Part #	Dimensions
TCGRD24X30	24" Dia x 30" High
TCGRD30X30	30" Dia x 30" High
TCGRD36X30	36" Dia x 30" High
TCGRD42X30	42" Dia x 30" High

AVAILABLE IN BLACK AND COLORS SHOWN BELOW





Silver































Stretch Fabric Banner Stand Light SB-LIGHT 6"W x 24"H x 6"D, Wt. 5 lbs.

Optional Dual-Light Adapter SB-LT-HOLDER



Banner Stand Spot Light LTBS2

4"W x 21"H x 4"D, Wt.1.5 lbs. Not to be used with the Economy Retractable Banner Stand.

Replacement Bulb





C-Clamp LTLED-CLAMP (Silver or Black depending on availability)



White LED Light LTLED-WHITE 18"W x 1"H x 1.5"D, Wt. 1 lbs.



Literature Station with Soft Carrying Case LIT-STATION

 $10''W \times 60''H \times 12''D, \, Wt. \, 16.5 \; lbs.$ Case 15"W x 8"H x 21"D, 18 lbs. Box 16"W x 9"H x 22"D, 20 lbs.



Four-Pocket, Fabric Mesh Literature Rack LR-FAB1

Single-Sided with Bag 11"W x 55"H x 15"D, Shp. Wt. 4 lbs.



Eight-Pocket, Fabric Mesh Literature Rack LR-FAB2

Single-Sided with Bag 19"W x 55"H x 15"D, Wt. 5 lbs.



Four-Pocket, Fabric Mesh Literature Rack

LR-FAB1B Single-Sided with Bag 11"W x 55"H x 15"D, Shp. Wt. 4 lbs.







LBC1G Includes: 4 Dye-sublimation fabric graphic panels and carrying case.
Display Dimensions: 48"W x 38"H x 16"D, Wt. 38 lbs.



Counter with optional Case Graphic

Oval Case CASE-POP-UP Case Graphic GRAPHIC-CASE-POP-UP

Ideal for our pop-up series of displays. Ship, store, protect and transport your trade show graphics.

Optional graphics transform the case into an attractive and functional counter.

Case Dimensions 28"W x 38"H x 16"D, Actual Wt. 27 lbs. Inside Dimensions 24.5"W x 31"H x 15"D to 9"D (with inset)



Counter with optional Dye-Sublimation Graphic



Case

Medium Hard Case CASE-MED Dye-sub case graphic GRAPHIC-CASE-MED

Protect your display with this hard case for 20' Wave Tube® displays and Star Fabrics. The optional graphics can turn your shipping case into an attractive counter.

Case Dimension: 22"W x 39"H x 17"D Wt. 22.5 lbs. Inside Dimension: 20.5"W x 32.5"H x 12"D



Star Fabric Counter

SF-Counter-G Includes: Star Fabric counter hardware, dye-sublimation fabric graphic, wooden shelves and carrying case. Display Dimensions: 37.5"W x 36.5"H x 16"D



↑ 40" Wave Tube® Counter

WTC40G Includes:
Maple melamine counter top, Counter hardware,
Dye-sublimation fabric graphic, Soft carry bag.
Dimensions: 31"W x 40"H x 16"D, Wt. 15 lbs.
Shipping Dimensions: 34" x 17" x 6"



Hybrid Shipping Case CASE-TL

One Custom Cut Foam Insert CASE-TL-INSERT

Dimensions: 27.5"W x 48"H x 12.5"D, Wt. 35 lbs.

Interior Dimensions: 26" and 24"W x 45.5"H x 9.375"D





Deluxe 10'x10' Single Color Tent

TDSCKIT Includes: Choose from 5 tent canopy colors. Deluxe tent frame, unimprinted canopy, tent soft case with wheels, tent stake kits Assembled Size: 118"x 118" x 138"H



Half Wall | 38"x 120" Black TDHWBL White TDHWWH

1/Sided Dye-Sublimation Color Graphic



Water Weight TDWW Plastic Unfilled, 3 lbs.



Case-Xhibit CASE-XHIBIT 68"W x 13"H x 18"D, Wt. 30 lbs.



Full Wall | 87"x 120" Black TDFWZEBL White TDFWZEWH

1/Sided Dye-Sublimation Color Graphic



Stake Kit TDTSK 4 stakes, rope, soft carrying case



Soft Case TDCASE Wheeled soft case for 10' tent



Deluxe 10'x10' Color Graphic Event Tent TDDSKIT

(3) Dye-Sublimation Full Color Graphic Walls GRAPHIC-TDFWZEDS (DOUBLE SIDED WITH LINER AVAILABLE) GRAPHIC-TDFWZEDS2

Color Graphic Event Half Wall GRAPHIC-TDHWDS

STREET POLE BANNERS - BRACKETS

You can't beat the price and quality of a Windpro® banner bracket. Our hardware is designed and tested in-house, assuring we provide the best quality in the market. The Storm™ Bracket is rated for up to 70 miles per hour winds holding a 10 square foot banner, and the new Hurricane™ Bracket is rated for 70 miles per hour winds holding a 20 square foot banner.





The Storm™ Bracket is rated for up to 70 miles per hour winds holding a 10 square foot banner

WINDPRO®	STORM	SINGLE KIT
-	PART#	BANNER WIDTH
able sales	BB18SP	18" Wide
	BB24SP	24" Wide
	BB30SP	30" Wide
	BB36SP	36" Wide

WINDPRO®	STORM	DOUBLE KIT
state state	PART#	BANNER WIDTH
Solder Solder	BB18DP	18" Wide
	BB24DP	24" Wide
	BB30DP	30" Wide
	BB36DP	36" Wide

Hurricane™ Bracket is rated for 70 miles per hour winds holding a 20 square foot banner.

WINDPRO® HURRICANE SINGLE K					
L	PART#	BANNER WIDTH			
	ввнз-к1	Up to 31" Wide			

WINDPRO® HU	JRRICAN	E DOUBLE KIT
CC 11:	PART#	BANNER WIDTH
	ввнз-к2	Up to 31" Wide

CUSTOM BANNER GRAPHIC 18"X 36"

Hardware sold separatel

BPCZ00 - Printed both sides with same design. Pole hems at the top and bottom, are mildew and water-resistant

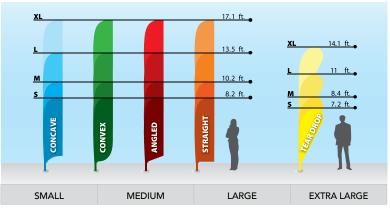
18 x 48	
24 x 36	
24 x 48	
30 x 60	
30 x 84	
30 x 96	
36 x 48	



FEATHER FLAGS - SINGLE-SIDED & DOUBLE-SIDED

Two single-sided banners are sewn back to back enabling a double-sided display. A block out material is sewn between the banners to prevent light from shining through.





FEATHER FLAGS ACCESSORIES



GROUND STAKE Included with every feather flag purchase Separately:



CARRYING BAG Soft Nylon Bag, included with every feather flag purchase



X BASE 3 FFCB3
For indoor use only



X BASE 5 FFCB5
For indoor or outdoor use



CAR FOOT FFCF1
Goes under the
tire of your car



WATER BAG PVC FFWB
Fill up with water for
extra weight

3D RENDER SERVICES

Art must be sized and submitted on the proper template. Prior to the start of your project, our designers will provide an estimate of the amount of time required. Please contact us for additional information. *Please call us for pricing!*



GRAPHIC DESIGN SERVICES

LET OUR HIGHLY-SKILLED DESIGNERS CRAFT YOUR IDEA INTO A POLISHED MASTERPIECE.

Our graphic artists are experienced in basic to complex typesetting, layout and image placement for optimum visibility and composition balance and elaborating on initial mock-ups and sketches.

Prior to the start of your project, our designers will provide an estimate of the amount of time required. If necessary, we can also purchase stock photographs. *Please call us for pricing!*



10' Curved Wave Tube

1-2 HOURS

Layout & typesetting
 Customer supplies graphics and logo



10' Pop-Up Curved Display

3-4 HOURS

- Layout & typesetting
- Simple Photo editing which includes cropping and color adjusting



10' Pop-Up Curved Display

5-7 HOURS

- Layout & typesetting
- Photo editing includes: cropping, color adjusting and cloning.
- Create vector elements.



8' Star Fabric Pop-Up with End Caps

8-11 **HOURS**

- Layout & typesetting
- Photo editing includes: cropping, color adjusting and cloning.
- Complex layer design

PLEASE START WITH OUR GRAPHIC TEMPLATES FOR EACH SPECIFIC PRODUCT



TEMPLATES - SIZE

Layout guidelines and templates can be downloaded from each of the product pages on our website.

Make your graphic dimensions match the product you are purchasing.

Your image should be to size of your product at 72-150 dpi.

Bleeds: Not all products require bleeds; check guidelines for specific product requirements.



RESOLUTION - FILE TYPES

Final size files are only required to be 72–150 dpi. You can view your file in Photoshop at 100% to see how it will look when printed.

If designing to reduced scale, adjust dpi accordingly. We accept files from the following programs and formats: Adobe Photoshop and Adobe Illustrator: .ai, .psd, .tiff, .eps and high resolution jpg.



COLOR

Your print file must be in CMYK format.

Colors can look drastically different when converted from RGB. We can color match with a provided PMS code and editable files.

However, we can only guarantee color accuracy when a printed proof is ordered and approved.



PROOFS

We always e-mail a digital proof before production. It is your responsibility to proofread all your text. Please be aware that we will print your graphics exactly as you send them to us.

Spelling or grammatical errors are your responsibility.

After your proof has been delivered, we will wait for your approval before printing your artwork.

We rely solely on your approval of the proof as final verification and acceptance of the project.

Any adjustment to your graphic can take time and fees may apply if your modifications or adjustments take an hour or more.

BITMAP VERSUS VECTOR






BITMAP - RASTER IMAGE

Bitmaps images are made up entirely of pixels. When enlarging a bitmap image, additional pixels are added to create this new size.

The "new" pixels pick up and average colors from neighboring pixels in an attempt to create a new color that will blend between areas. This is where the overall image becomes soft and blurry and sharp defined edges develop noticeable jagged pixelated edges.



VECTOR IMAGE

Vector graphics use points, lines and curves to create an image. It's based on mathematical formulas and unlike bitmaps can be enlarged to any size, any resolution, without losing detail.

PRODUCTION TIME

ALL PRODUCT	L PRODUCTION TIMES ARE BASED ON GRAPHIC APPROVAL AND FULL PAY					TON WILL STAR	T THE DAY FOLLOW	ING GRAPHIC	APPROVAL.	
VINYL	BANNERS	TABLE THROWS, TRAVEL KITS POP-		S, TRAVEL KITS POP-UP PANEL		PANELS & CASE WRAPS WAVE TUBE &/OR GRAPHICS		POP-UP PANELS & CASE WRAPS WAVE TUBE &/OR GRAPHICS STAR FABRIC		R FABRIC
Quantity	Production Days	Quantity	Production Days	Quantity	Production Days	Quantity	Production Days	Quantity	Production Days	
1-6	2 days	1-3	2 days	1-7	2 days	1-3	2 days	1-3	2 days	
7-20	3 days	4-10	3 days	8-28	3 days	4-6	3 days	4-10	3 days	
21+	Call for lead-time	11+	Call for lead-time	29+	Call for lead-time	6+	Call for lead-time	11+	Call for lead-time	
HANGING BA	NNERS, 3D SNAP	SEG, FABI	RIC BANNERS	FEATHI	ER FLAGS	TIMBERLI	NE 10' OR 20'	LIGH	T BOXES	
Quantity	Production Days	Quantity	Production Days	Quantity	Production Days	Quantity	Production Days	Quantity	Production Days	
1-3	3 days	1-3	4 days	1-4	2 days	1-2	2 days	1-2	5 days	
4-6	4 days	4-10	5 days	5-10	3 days	3-4	3 days	3+	Call for Lead-time	
6+	Call for lead-time	11+	Call for lead-time	11+	Call for lead-time	4+	Call for lead-time			
				Double Si			Call for lead-time			





Las Vegas, NV 702.331.7819 www.totalexhibits.com





















